CONTEMPORARY ISSUES IN BUSINESS, MANAGEMENT AND EDUCATION'2017

11–12 May 2017, Vilnius, Lithuania Vilnius Gediminas Technical University eISSN 2029-7963 / eISBN 978-609-476-012-9 Article ID: cbme.2017.021

https://doi.org/10.3846/cbme.2017.021

If Clustering Impacts Energy Security: Case of Service Sector in Selected Countries

Manuela Tvaronavičienė^{1, 2}

¹Department of Economics and Management of Enterprises, Vilnius Gediminas Technical University, Vilnius, Lithuania ²Department of Management, The General Jonas Žemaitis Military Academy of Lithuania, Vilnius, Lithuania

Department of Management, The General Jonas Zemaitis Military Academy of Lithuania, Vilnius, Lithuania E-mail: manuela.tvaronaviciene@vgtu.lt

Received 10 February 2017; accepted 20 March 2017

Abstract. In the presented paper specific aspects of clusters' role in energy security enhancement are being discussed. An assumption of role of clusters as driving force of smart growth with respective effect on service sector development is being raised and discussed. It is claimed, that smart growth will contribute to expansion of service sector; i.e. will accelerate the processes observed now. The analitical part of the paper is devoted to long range forecasting (until year 2050) of energy intensity of service sector in selected countries of different development. The aim of such forecasting is to reveal if energy intensities in service sector will diminish and converge as result of innovative processes affected by clustering of stakeholders, wich are business companies, universities, state and society. We claim that clustering of listed stakeholders through technology and consumption culture transfer affect energy intensity change trends in service sectors of differently developed countries) could be traced. We assume that indicated interrelationship does not depend on level of countries' development; anyway less developed European countries benefit mire from clustering phenomenon.

Keywords: clusters, energy security, service sector, sustainable development.

JEL Classification: O1, O33.

Conference topic: Modern Business Management Problems and Perspectives.

Introduction

Discussion about the role of clusters in regional development has become contemporary classics. When we recall this classics, as the first association comes Porter, one of the most prominent scientist from Harvard Business School. In order to pay a tribute to this well-known scientist, let us start discussion about clusters from his definition of a cluster. According him "clusters are geographic concentrations of interconnected companies and institutions in a particular field. Clusters encompass an array of linked industries and other entities important to competition. They include, for example, suppliers of specialized inputs such as components, machinery, and services, and providers of specialized infrastructure. Clusters also often extend downstream to channels and customers and laterally to manufacturers of complementary products and to companies in industries related by skills, technologies, or common inputs. Finally, many clusters include governmental and other institutions – such as universities, standards-setting agencies, think tanks, vocational training providers, and trade associations - that provide specialized training, education, information, research, and technical support (Porter 1998). What is peculiar about Porter's approach towards clusters' impact assessment, that he emphasizes exceptionally positive effect for their members and outsiders: Let us go through main highlighted insights provided by the author in Harvard Business School Review of year 1998. According the prominent author, "a cluster allows each member to benefit as if it had greater scale or as if it had joined with others without sacrificing its flexibility" cluster members feel "peer pressure, pride, and the desire to look good in the community"..."at the intersection of clusters, insights and skills from various fields merge, sparking new businesses". "Clusters offer a constructive way to change the nature of the dialogue between the public and private sectors" (Porter 1998).

After these insights were formulated, a lot of papers on clusters have been published and economic policies fostering clusters implemented. In the research a focus has shifted into analysis of clusters composition; attempts to measure efficiency and even benchmark performance of different clusters can be noticed (Tvaronavičienė *et al.* 2015a,

^{© 2017} M. Tvaronavičienė. Published by VGTU Press. This is an open-access article distributed under the terms of the Creative Commons Attribution (CC BY 4.0) License, which permits unrestricted use, distribution, and reproduction in any medium, provided the original author and source are credited.

2015b; Ignatavičius *et al.* 2015; Fuschi, Tvaronavičienė 2016a; Akhmadeev, Manakhov 2015). Technology transfer phenomenon now is mainly associated with clusters' activity (Tvaronavičienė, Černeševičiūtė 2015). Technology transfer is associated to innovations of various origins, i.e. both, technological and social innovations. The role of both ones in the process of sustainable innovative development is higly emphersized in resent literature (Dobele *et al.* 2015; Oganisjana, Surikova 2015; Olaniyi, Reidolf 2015; Prause 2015; Lace *et al.* 2015; Oganisjana *et al.* 2015; Rosha, Lace 2015; Dlugoborskytė *et al.* 2015; Štitilis *et al.* 2016; Boonyachut 2016; Gasparėnienė *et al.* 2016; Baronienė, Žirgutis 2016).

If to discuss areas, in which clusters are being found, we need to admit, that there are no specific areas, which could be indicated as especially characteristic for clustering activities. Nowadays clusters emerge in wide array of areas; actually in any area or field of activity clusters can emerge naturally or be established. Not an area of activity here is of importance; value added, which can be created by cluster members – that is what matters, and triggers clustering activities.

We focus our research to area of energy use – efficiency and intensity – factors, which impact sustainable economic development and are widely discussed in contemporary literature (e.g. Baublys *et al.* 2015; Tvaronavičienė 2016b; Strielkowski 2016; Jefremov, Rubanovskis 2015; Balitskiy *et al.* 2014). Since our target is as well energy security, basing on considerations provided above, let us try to find out what is clusters' role in energy security enhancement, if any. Let us provide our argumentation how we see clusters' impact on energy security.

At first, let us clarify what we mean by energy security in this context. Energy security can be perceived in very different ways, depending on what stakeholder – public or professional – expresses his/her opinion (e.g. Tvaronavičienė 2012; Leonavičius *et al.* 2015; Miškinis *et al.* 2013; Espona 2016; Tvaronavičienė *et al.* 2014, 2015a; Narula, Reddy 2015; Corneliu, Tamošiūnienė 2015). In the context of our research, in which possible effect of clustering phenomenon is discussed, we use energy security concept as synomimous to energy efficiency. Further in this paper we will try discuss tendencies of change of energy intensities in service sectors in selected countries, meaning that energy intensity, ultimately, is joint result of energy efficiency and behavioural patterns in energy consumption. After this clarification we can move with our research further. We raise an assumption that clustering phenomenon due to its innovative potential serves as driving force for smart growth. Despite smart growth can be observed in any sector of economics (Prause 2016; Tvaronavičius, Tvaronavičiene 2008; Vasiliūnaitė 2014; Vosylius *et al.* 2013; Tvaronavičienė *et al.* 2015a, 2016b) the most suseptible sector for innovations remains service sector (Dudzevičiūtė *et al.* 2014). Technological innovations, and more frequently, social innovations affect fast development of service sector. Dynamics of service sector development is provided below in Figure 1.

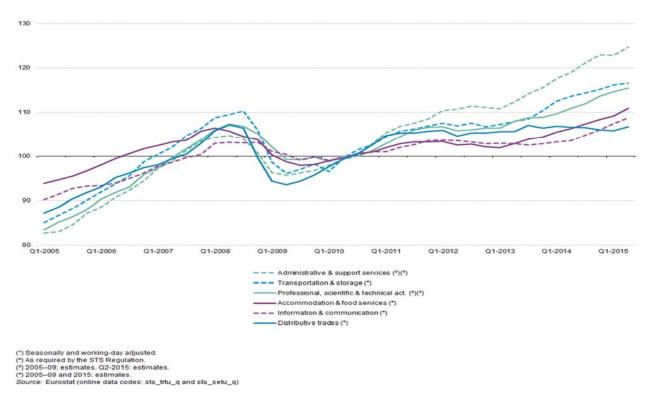


Fig. 1. Development of service sector in Europe during the last decade (Source: Eurostat)

Coverage of analyzed problematics in the latest literature

Before we go to forecasting results let us clarify if other scientists are interested in analysis of relationships between clustering phenomena and energy security. Let us look at the latest literature on the topic. At first we searched Thomson Reuters Web of Science database using keywords "clusters" and "energy efficiency". Results are provided in Figure 2.

<back page<="" previous="" th="" to=""><th>e</th><th></th><th></th><th></th><th></th></back>	e				
1 records. TITLE: (Clust	ters energy efficiency)				
Rank the records by thi	is field: Set disp	olay options:		Sort by:	
Authors Book Series Titles Conference Titles Countries/Territories	Show the top 10 Minimum record cou			Record count Selected field	
se the checkboxes below	v to view the records. You can ch	noose to view those	selected r	ecords, or you c	can exclude them (and view the o
+ View Records	v to view the records. You can of Field: Countries/Territories	noose to view those Record Count	selected r % of 71		Save Analysis Data to File Data rows displayed in ta
→ View Records				Bar Chart	Save Analysis Data to File Data rows displayed in ta
View Records Exclude Records	Field: Countries/Territories	Record Count	% of 71	Bar Chart	Save Analysis Data to File Data rows displayed in ta
View Records K Exclude Records	Field: Countries/Territories PEOPLES R CHINA	Record Count	% of 71	Bar Chart	Save Analysis Data to File Data rows displayed in ta
View Records Exclude Records	Field: Countries/Territories PEOPLES R CHINA USA	Record Count 15 12 9 8	% of 71 21.127 % 16.901 %	Bar Chart	Save Analysis Data to File Data rows displayed in ta
View Records Exclude Records	Field: Countries/Territories PEOPLES R CHINA USA SOUTH KOREA INDIA GERMANY	Record Count 15 12 9 8 8 6	% of 71 21.127 % 16.901 % 12.876 % 11.268 % 8.451 %	Bar Chart	Save Analysis Data to File Data rows displayed in ta
View Records Exclude Records	Field: Countries/Territories PEOPLES R CHINA USA SOUTH KOREA INDIA GERMANY ENGLAND	Record Count 15 12 9 8 6 4	% of 71 21.127 % 10.901 % 12.678 % 11.268 % 8.451 % 5.634 %	Bar Chart	Save Analysis Data to File Data rows displayed in ta
View Records Exclude Records	Field: Countries/Territories PEOPLES R CHINA USA SOUTH KOREA INDIA GERMANY ENGLAND JAPAN	Record Count 15 12 9 8 6 4 4 4	% of 71 21.127 % 16.901 % 12.678 % 11.268 % 8.451 % 5.634 % 5.634 %	Bar Chart	Save Analysis Data to File • Data rows displayed in ta
View Records Exclude Records	Field: Countries/Territories PEOPLES R CHINA USA SOUTH KOREA INDIA GERMANY ENGLAND JAPAN CANADA	Record Count 15 12 9 8 6 4 4 4 3	% of 71 21.127 % 16.901 % 12.678 % 8.451 % 5.634 % 4.225 %	Bar Chart	can exclude them (and view the o Save Analysis Data to File Data rows displayed in ta All data rows (up to 200,0
View Records Exclude Records	Field: Countries/Territories PEOPLES R CHINA USA SOUTH KOREA INDIA GERMANY ENGLAND JAPAN CANADA SWEDEN	Record Count 15 12 9 8 6 4 4 4 3 2	% of 71 21.127 % 16.901 % 12.878 % 11.288 % 8.451 % 5.634 % 5.634 % 4.225 % 2.817 %	Bar Chart	Save Analysis Data to File • Data rows displayed in ta
View Records Exclude Records	Field: Countries/Territories PEOPLES R CHINA USA SOUTH KOREA INDIA GERMANY ENGLAND JAPAN CANADA	Record Count 15 12 9 8 6 4 4 4 3	% of 71 21.127 % 16.901 % 12.678 % 8.451 % 5.634 % 4.225 %	Bar Chart	Save Analysis Data to File • Data rows displayed in ta
View Records Exclude Records	Field: Countries/Territories PEOPLES R CHINA USA SOUTH KOREA INDIA GERMANY ENGLAND JAPAN CANADA SWEDEN	Record Count 15 12 9 8 6 4 4 4 3 2	% of 71 21.127 % 16.901 % 12.878 % 11.288 % 8.451 % 5.634 % 5.634 % 4.225 % 2.817 %	Bar Chart	Save Analysis Data to File • Data rows displayed in ta

Fig. 2. Results of sources' search in Thomson Reuters Web of Science database using keywords "clusters" and "energy efficieny" (*Source*: authors' inquiry in database Web of Sciences)

The major contributor to the selected topic is China. That could be easily explained by population size in this country. Another message, which is being sent by the clip from Thomson Reuters webpage (same the Fig. 1) is that, the topic embracing clusters and energy efficiency issues is existant but still in very ealy stage of development. The discussion mainly spins around smart grids and IT systems. We encountered one paper, which tackled energy efficiency and clustering phenomena in such energy intensive industry as chemical industry.

This approach does not embrace variety of clustering actors, which is emphasized in our study. Here clustering phenomena is limited to concentration of simiclar technologically related productive facilities.

Let us examine SCOPUS database using the same keywords. The search results are provided in Figure 3.

Data about publishing on the provided topic suggests that the research interests in it is increasing, because number of papers devoted to interrelation between clustering phenomenon and energy consumption is sharply raising. The published papers in SCOPUS database similarly like in Web of Science Core Collection database are mostly devoted to energy efficiency in IT: the search results indicated that during 2012–2016 year there were 888 papers containing key-words "clusters" and "energy efficiency"; 566 out of them were attributed to computer science, 376 to engineering, 95 to mathematics, 54 to energy and 47 to physics and astronomy. Provided information, despite its sporadic nature, is sufficient to verify that research ared devoted to relationship between clustering phenomena and energy efficiency is emerging.

Tvaronavičienė, M. 2017. If clustering impacts energy security: case of service sector in selected countries

Scopus							Search	Sources	Alerts	Lists	Help 🗸	Register >	Login 🗸	\equiv
Analyze	e search	results	5											
Analyze searc	h results											E	🕨 Export 🚇 Print	🗹 E-mail
(TITLE-ABS-KEY (du	sters AND energy sec	urity)) AND (clus	sters energy security) Back to y	vour search resul	2								
	esults Choose date r				Analyze									
Soo document re	suits Choose date r	ange to analyze:	1977 • to 201	8 -	Pelayzo	-								
Year	Source	Author	Affiliation	Countr	ry/Territory	Document type	Subject area							
(ear a	Documents				Docum	ents by year	r							
2016	78				175									
2015	153													
2014	118				150								٨	
2013	92													
2012	60				125								/	
2011	60												/ \	
2010	87				월 100								_/_/	
2009	69				Ē.							^		
2008	65				0 75 -								_/	1
2007	46													
2006	23				50									
2005	14											/		
2004	14				25							/		
2003	4										_			
2002	0													
2001	1					977 1981	1985 1985	5eer e	199	7 2	001 2005	2009	2018	2017
2000	1													
1999	0													
1998	0													
1997	0													
1996	0													
1995	0													
1994	1			-										
1993	0			*										

Fig. 3. Results of sources' search in Elsevier SCOPUS database using keywords "clusters" and "energy efficieny" (*Source*: authors' inquiry in database SCOPUS)

Long-range forecasting of energy intensities of service sectors in selected countries

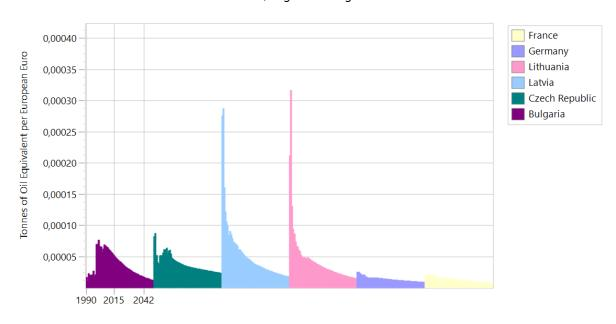
Let us look at energy intensities forecasted for service sectors until year 2050 for selected countries.

For forecasting we will use the Long-range Energy Alternatives Planning System (LEAP), which is a widelyused software tool for energy policy analysis and climate change mitigation assessment developed at the Stockholm Environment Institute (Heaps 2016).

Methodology. In order to reveal long-term tendencies of energy intensities change of service sectors of selected countries we need to make certain assumptions, which are necessary for any mathematical modelling or forecasting. Since currently available statistical data are already incorporated into LEAP software, we need to decide what change-able indicators to choose. There is possibility to make the following assumptions: pattern of change of GDP growth, overall economy's energy intensity change; population growth, economy structure change, specifically, changes of value added growth in agriculture, services, industry, manufacturing and construction. Besides it is possible to set Gini index, transportation mode shares (air, rail, and road) and electric generating capacity (solar, geothermal, hydro, wind, nuclear, thermal, tide and wave). Hence, we see that a lot of options for multivariant modeling are provided. In order to set one or another conditions we need to provide respective argumentation. Only in that case obtained scenarios would have appropriate value for decision makers while choosing one or another economic policy. In our research we have purpose to observe trends in energy intensity of service sector of selected countries in case we maintain current conditions. Therefore our forecasting is based on current trends, and we use *ceteris paribus* assumption, as it was already indicated. Of course, there are research limitations, since conditions can change and then our forecasting would not provide sufficiently precise trends. Anyway, we believe that modelling should be the next step, which followed after trends based on *ceteris paribus* assumption is analyzed and interpreted.

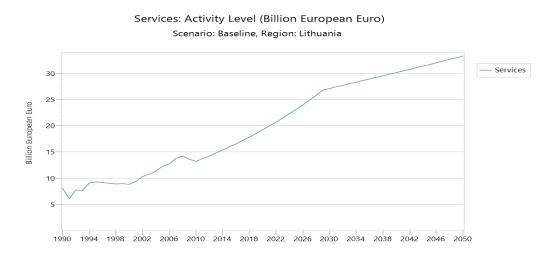
We select the following countries: the best developed European countries are represented by Germany and France, and comparatively less developed countries in our empirical research are represented by Check Republic, Lithuania, Latvia and Bulgaria. By selecting the two groups of countries and representatives for those groups we aimed to check if consitent patterns can be found, and if we can conclude that some general tendencies could be distinguised and explained. The results of forecasting are provided in Figure 4. The following generalities could be revealed: the first, energy intensities in both more developed European coutries – France and Germany – are considerably lower than in all countries representing group of less developed European countries. The observation holds for the whole considered period, i.e. from year 1990 to year 2050. We can claim that observed trends let us reaveal one consistent pattern: better developed countries due to technological advance perform much better in energy efficiency area, therefore their energy intensity, as resulting indicator, much better. Here we can assume that behavioural patterns in energy consumption can

be characterized by one of the two formulated statements: the first, behavioral patterns are oriented to energy stewardship, either, the second, behavioral patterns are not sequently oriented to energy stewardship. In the latter case, technological innovations remain the major driver conditioning increasing energy efficiency, and therefore diminishing energy intensity.



All: Final Energy Intensity (Tonnes of Oil Equivalent per European Euro) Scenario: Baseline, Region: All Regions

Let us take a closer look at behavior of service sector and its energy intensity in Lithuania (Figs 5 and 6) and Germany (respectively Figs 7 and 8). It is observed the same general tendency of service sector expansion. Energy intensities of service sector in long term change in different way: in Lithuania diminishing is more intensive; while in Germany energy intensity since aproximately year 2020 stabilizes and further diminishes very gradually. We can conclude that at currently achieved level of technology Germany does not have much potential to diminish energy intensity further, unless behavioral changes, oriented to energy stewardship were implemented. Here social innovations resulted from clustering of different stakeholders could be employed. Returning to Lithuania (the same holds for other countries similar to Lithuania according their level of development), it has to be noted that both – technological innovations, and social innovations for energy efficiency will remain of importance for couple of decades, at least.



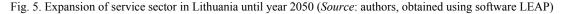
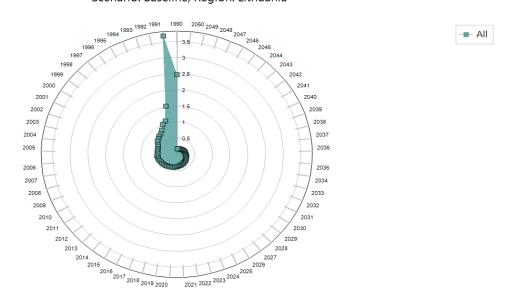
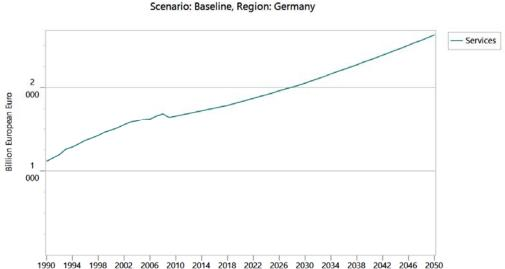


Fig. 4. Energy intensities of service sector in selected countries; year 1990–2050 (Source: authors, obtained using software LEAP)



All: Final Energy Intensity (Kilowatt-Hour per European Euro) Scenario: Baseline, Region: Lithuania

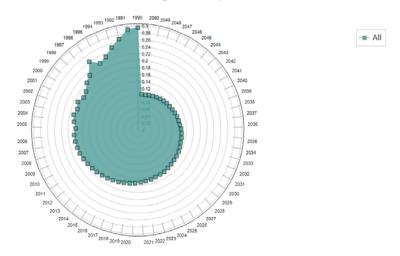
Fig. 6. Energy intensity of service sector in Lithuania; year 1990-2050 (Source: authors, obtained using software LEAP)



Services: Activity Level (Billion European Euro) Scenario: Baseline, Region: Germany

Fig. 7. Expansion of service sector in Germany until year 2050 (Source: authors, obtained using software LEAP)

To generalize the obtained results it should be emphasized, that energy intensity of service in better developed European countries will diminish very gradually during the whole forecasted period, until year 2050. As concerns comparatively less developed European countries (including Lithuania) their progress in indicated area will be more intensive, while in year 2050 they would still be lagging behind currently better developed countries, such as e.g. Germany. Basing on obtained results, the following insight can be formulated: there is room for impacts of tacit factors, which can push energy intensity down both, in more developed and, especially, less developed European countries. If we admit that forecasted energy intensity level of service sector, e.g. in Germany, is used as a benchmark, what could be achieved in *ceteris paribus* conditions, then difference between e.g. Lithuanian respective energy intensity and Germany's benchmarked energy intensity indicate reserve for improving energy intensity, especially when Germany demonstrates such good results having rather intensively expanding service sector. Lagging behind could be eliminated via various tools. Clustering is one of the important means of technology transfer, and cultural change. Therefore role of clusters, we believe, can not be overestimated in such area as energy security enhancement.



All: Final Energy Intensity (Kilowatt-Hour per European Euro) Scenario: Baseline, Region: Germany

Fig. 8. Energy intensity of service sector in Germany; year 1990-2050 (Source: authors, obtained using software LEAP)

Conclusions

As the result of presented research the following insights are formulated:

- clusters affect smart growth, especially in service sector, which is highly susceptible for innovations, both technological and social;
- service sector in European countries is expanding, energy intensity is gradually diminishing and *ceteris paribus* will diminish until year 2050 both in developed, and less developed European countries. Nevertheless, less developed countries still have higher potential to diminish energy intensity in service sector, the conclusion stemming from forecasting results of more developed countries (e.g. Germany);
- energy intensity is dependent on tangible (patents, technology) and intangible (e.g. clusters affecting behavioural change) factors. Since absolute level of energy intensity remains much higher in less developed European countries, clustering due of its resulting effect is more beneficial for less developed European countries.

Questions for further discussion: it still remains unclear how to evaluate impact of technological innovations on energy intensity diminishing and how to estimate role of cultural change. Currently technologies are under intensive elaboration (e.g. Ahmed *et al.* 2017; Mouraud 2017; Barberis *et al.* 2017; Passerini *et al.* 2017; Perfido *et al.* 2017; Daher *et al.* 2017); it is not clear how effective would be their implementation with clusters taking active part and without clusters involved. On the other hand, if new technologies appear, that should be taken ito account in further mathematical forecasting and modelling. There is still a lot of room for further mathematical modelling by setting different initial conditions other than *ceteris paribus* approach.

Disclosure Statement

Author does not have any competing financial, professional, or personal interests from other parties.

References

- Ahmed, A.; McGough, D.; Mateo-Garcia, M. 2017. Testing innovative technologies for retrofitting: Coventry University as a living lab, Journal of Security and Sustainability Issues 4(3): 257–270. https://doi.org/10.9770/jesi.2017.4.3S(2)
- Akhmadeev, B.; Manakhov, S. 2015. Effective and sustainable cooperation between start-ups, venture investors, and corporations, Journal of Security and Sustainability Issues 5(2): 269–284. https://doi.org/10.9770/jssi.2015.5.2(12)
- Balitskiy, S.; Bilan, Y.; Strielkowski, W. 2014. Energy security and economic growth in the European Union, *Journal of Security* and Sustainability Issues 4(2): 123–130. https://doi.org/10.9770/jssi.2014.4.2(2)
- Barberis, S.; Roncallo, F.; Traverso, A. 2017. Towards innovative district energy management: a case study with stochastic renewable generators, *Journal of Security and Sustainability Issues* 4(3): 294–309.
- Baronienė, L.; Žirgutis, V. 2016. Management decisions for sustainable development: medical software case study, *Entrepreneurship and Sustainability Issues* 4(2): 129–145. https://doi.org/10.9770/jesi.2016.4.2(2)
- Baublys, J.; Miškinis, V.; Konstantinavičiūtė, I.; Lekavičius, V. 2015. Energy efficiency as precondition of energy security, *Journal of Security and Sustainability Issues* 4(3): 197–208. https://doi.org/10.9770/jssi.2015.4.3(1)

- Boonyachut, S. 2016. Sustainability of community's entrepreneurship: case of floating market at Ladmayom, *Entrepreneurship and Sustainability Issues* 4(2): 211–219. https://doi.org/10.9770/jesi.2016.4.2(8)
- Corneliu, M.; Tamošiūnienė, R. 2015. Modern approaches in quantifying economic security. case sudy of Estonia, Latvia, Lithuania and Republic of Moldova, *Journal of Security and Sustainability Issues* 4(4): 596–610. https://doi.org/10.9770/jssi.2015.4.4(2)S
- Daher, E.; Kubicki, S.; Guerriero, A. 2017. Data-driven development in the smart city: Generative design for refugee camps in Luxembourg, *Journal of Security and Sustainability Issues* 4(3): 364–379. https://doi.org/10.9770/jesi.2017.4.3S(11)
- Dlugoborskytė, V.; Norvilaitė, V.; Petraitė, M. 2015. Creativity and innovation management: team performance peculiarities, *Entrepreneurship and Sustainability Issues* 3(1): 25–38. https://doi.org/10.9770/jesi.2015.3.1(2)T
- Dobele, L.; Grinberga-Zalite, G.; Kelle, L. 2015. Sustainable economic development: scenarios for promotion of social innovation in Latvia, *Journal of Security and Sustainability Issues* 5(2): 149–158. https://doi.org/10.9770/jssi.2015.5.2(2)
- Dudzevičiūtė, G.; Mačiulis, A.; Tvaronavičienė, M. 2014. Structural changes of economies: Lithuania in the global context, *Technological and economic development of economy* 20(2): 353–370. https://doi.org/10.3846/20294913.2014.915597
- Espona, R. J. de. 2016. Energy Security, resilience and Critical InfrastructureProtection: Spanish Puertollano Refinery crisis case, *Journal of Security and Sustainability Issues* 5(3): 323–328. https://doi.org/10.9770/jssi.2016.5.3(2)
- Eurostat [online], [cited 15 January 2017]. Available from Internet: http://ec.europa.eu/eurostat/data/browse-statistics-by-theme
- Fuschi, D.; Tvaronavičienė, M. 2016. A network based business partnership model for SMEs management, *Entrepreneurship and Sustainability Issues* 3(3): 282–289. https://doi.org/10.9770/jesi.2016.3.3(5)
- Gasparenienė, L.; Remeikienė, R.; Sadeckas, A.; Ginevičius, R. 2016. Level and sectors of digital shadow economy: the case of Lithuania, *Entrepreneurship and Sustainability Issues* 4(2): 183–197. https://doi.org/10.9770/jesi.2016.4.2(6)
- Heaps, C. G., 2016. Long-range Energy Alternatives Planning (LEAP) system [Software version: 2017.0.4]. Stockholm Environment Institute. Somerville, MA, USA [online], [cited 10 January 2017]. Available from Internet: https://www.energycommunity.org
- Ignatavičius, R.; Tvaronavičienė, M.; Piccinetti, L. 2015. Sustainable development through technology transfer networks: case of Lithuania, *Journal of Security and Sustainability Issues* 4(3): 261–267. https://doi.org/10.9770/jssi.2015.4.3(6)
- Jefremov, V.; Rubanovskis, A. 2015. Towards a sustainable Latvian energy resources and energy markets in the context of the EU, Journal of Securityand Sustainability Issues 4(3): 552–563. https://doi.org/10.9770/jssi.2015.4.3(5)S
- Lace, N.; Buldakova, N.; Rumbinaitė, G. 2015. Organizational creativity as a driving force for company's innovative development, *Entrepreneurship and Sustainability Issues* 3(2): 137–148. https://doi.org/10.9770/jesi.2015.3.2(2)
- Leonavičius, V.; Genys, D.; Krikštolaitis, R. 2015. Public perception of energy security in Lithuania, *Journal of Security and Sus*tainability Issues 4(4): 311–322. https://doi.org/10.9770/jssi.2015.4.4(1)
- Miškinis, V.; Baublys, J.; Lekavičius, V.; Morkvėnas, A. 2013. New Changes in Lithuanian Energy Sector, *Journal of Security* and Sustainability Issues 2(3): 15–28. https://doi.org/10.9770/jssi.2013.2.3(2)
- Mouraud, A. 2017. Innovative time series forecasting: auto regressive moving average vs deep networks, *Journal of Security and Sustainability Issues* 4(3): 282–293. https://doi.org/10.9770/jesi.2017.4.3S(4)
- Narula, K.; Reddy, B. S. 2015. Three blind men and an elephant: the case of energy indices to measure energy security and energy sustainability, *Energy* 80: 148–158. https://doi.org/10.1016/j.energy.2014.11.055
- Oganisjana, K.; Surikova, S. 2015. Social innovation in the promotion of sustainable development of the contemporary Latvian society, *Journal of Security and Sustainability Issues* 5(2): 249–258. https://doi.org/10.9770/jssi.2015.5.2(10)
- Oganisjana, K.; Surikova, S.; Laizāns, T. 2015. Factors influencing social innovation processes in Latvia: qualitative research perspective, *Entrepreneurship and Sustainability Issues* 3(2): 186–197. https://doi.org/10.9770/jesi.2015.3.2(6)
- Olaniyi, E. O; Reidolf, M. 2015. Organisational innovation strategies in the context of smart specialization, *Journal of Security and Sustainability Issues* 5(2): 213–227. https://doi.org/10.9770/jssi.2015.5.2(7)
- Passerini, F.; Sterling, R.; Keane, M.; Klobut, K.; Costa, A. 2017. Energy efficiency facets: innovative district cooling systems, Journal of Security and Sustainability Issues 4(3): 310–318. https://doi.org/10.9770/jesi.2017.4.3S(6)
- Perfido, D.; Raciti, M.; Zanotti, C.; Chambers, N.; Hannon, L.; Keane, M.; Clifford, E.; Costa, A. 2017. Towards sustainable water networks: automated fault detection and diagnosis, *Journal of Security and Sustainability Issues* 4(3): 339–350.
- Porter, M. E. 1998. Clusters and the New Economics of Competition, *Havard Business Review* [online], [cited 15 December 2016] https://hbr.org/1998/11/clusters-and-the-new-economics-of-competition
- Prause, G. 2015. Sustainable business models and structures for industry 4.0, *Journal of Security and Sustainability Issues* 5(2): 159–169. https://doi.org/10.9770/jssi.2015.5.2(3)
- Prause, G. 2016. E-Residency: a business platform for Industry 4.0?, *Entrepreneurship and Sustainability Issues* 3(3): 216–227. https://doi.org/10.9770/jesi.2016.3.3(1)
- Rosha, A.; Lace, N. 2015. Sustainable development of organizations: coaching for innovation accelerating, *Journal of Security and Sustainability Issues* 5(2): 171–180. https://doi.org/10.9770/jssi.2015.5.2(4)
- Štitilis, D.; Pakutinskas, P.; Malinauskaitė, I. 2016. Preconditions of sustainable ecosystem: cyber security policy and strategies, *Entrepreneurship and Sustainability Issues* 4(2): 174–182. https://doi.org/10.9770/jesi.2016.4.2(5)
- Strielkowski, W. 2016. Entrepreneurship, sustainability, and solar distributed generation, *Entrepreneurship and Sustainability Issues* 4(1): 9–16. https://doi.org/10.9770/jesi.2016.4.1(1)
- Tvaronavičienė, M. 2012. Contemporary perceptions of energy security: policy implications, *Journal of Security and Sustainability Issues* 1(4): 235–247. https://doi.org/10.9770/jssi.2012.1.4(1).

- Tvaronavičienė, M. 2016a. Entrepreneurship and energy consumption patterns: case of hoseholds in selected countries, *Entrepreneurship and Sustainability Issues* 4(1): 74–82. https://doi.org/10.9770/jesi.2016.4.1(7)
- Tvaronavičienė, M. 2016b. Start-ups across the EU: if particular tendencies could be trace, *Entrepreneurship and Sustainability Issues* 3(3): 290–298. https://doi.org/10.9770/jesi.2016.3.3(6)
- Tvaronavičienė, M.; Šimelytė, A.; Lace, N. 2014. Sustainable development facets: exporting industrial sectors from inside, *Journal of Security and Sustainability Issues* 3(4): 37–44. https://doi.org/10.9770/jssi.2014.3.4(4)
- Tvaronavičienė, M.; Černevičiūtė, J. 2015. Technology transfer phenomenon and its impact on sustainable development, *Journal* of Security and Sustainability Issues 5(1): 87–97. https://doi.org/10.9770/jssi.2015.5.1(7)
- Tvaronavičienė, M.; Mačiulis, A.; Lankauskienė, T.; Raudeliūnienė, J.; Dzemyda, I. 2015a. Energy security and sustainable competitiveness of industry development, *Economic research = Ekonomska istraživanja* 28(1): 502–516. https://doi.org/10.1080/1331677X.2015.1082435
- Tvaronavičienė, M.; Razminienė, K.; Piccinetti, L. 2015b. Cluster efficiency study through benchmarking, *Entrepreneurship and* Sustainability Issues 3(2): 120–128. https://doi.org/10.9770/jesi.2015.3.2(0)
- Tvaronavičius, V.; Tvaronavičiene, M. 2008. Role of fixed investments in economic growth of country: Lithuania in European context, *Journal of Business Economics and* Management 9(1): 57–64. https://doi.org/10.3846/1611-1699.2008.9.57-64
- Vasiliūnaitė, R. 2014. Sustainable development: methodological approaches toward issues, *Journal of Security and Sustainability Issues* 3(3): 69–75. https://doi.org/10.9770/jssi.2014.3.3(6)
- Vosylius, E., Rakutis, V.; Tvaronavičienė, M. 2013. Economic growth, sustainable development and energy security interrelations, Journal of Security and Sustainability Issues 2(3): 5–14. https://doi.org/10.9770/jssi.2013.2.3(1)